
## **POWER PUMPS**

## **ELECTRIC 3 HP 50 SERIES**



#### PE-50 Series 3 HP Electric Powered Pumps - 10,000 PSI capacity

	Model	Reservoir Size			Valve			Motor Specifications	Flow Rate	Weight (Ibs)
	Number	(Gal.)	Model	Style			Function			
Acting	PEM5035	5	VP3*	Standard	king 3 Position adard 3 Way	Manual	Advance/ Hold/ Retract	3 HP Three Phase 230/460 volts 10 amps @ 230 volt		162
	PEM5036	10	VP3*	Stanuaru		Lever				217
Ac	PEM5056	10	VPL3*	Locking		Actuated				218
Single-	PES5035	5	VPS3*	Standard		Remote				165
inč	PES5036	10	VPS3*			Solenoid			650 cu. in. @1,500 PSI	220
	PES5056	10	VPSL3*	Locking		Actuated				221
Ð	PEM5045	5	VP4	Standard	3 Position 4 Way	Manual				162
Ť.	PEM5046	10	VP4			Lever				217
-Ac	PEM5066	10	VPL4	Locking		Actuated			110 cu. in.	218
ble	PES5045	5	VRS4	Standard		Remote			@10,000 PSI	165
Double-Acting	PES5046	10	VRS4			Solenoid				220
	PES5066	10	VRSL4	Locking		Actuated				221

For more information on valve models, see pages 63-67.

\* Includes Suc-O-Matic

## **ELECTRIC 3 HP 50 SERIES**

# **POWER PUMPS**




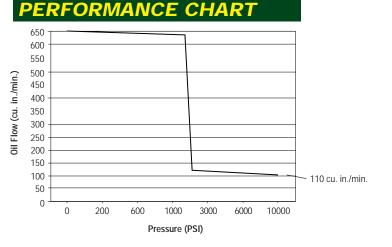
Simplex 50 Series pump & high tonnage press are used for many different pressing jobs. "The Simplex pump has been running trouble free for over six years. This is some of the most reliable equipment we have in our shop."

3 HP 3 phase motor comes complete with thermal overload protection, motor starter and heater elements as standard equipment.

### **CUSTOM BUILD**

Using the chart below you can add different size reservoirs or other options.





50 SERIES POWER PUMP OPTIONS							
PUMP CONTROL DEVICES							
<ul> <li>PPM - Motor Control Pendant</li> <li>PES - Valve Directional Control Pendant</li> <li>PPS - Motor Control &amp; Valve Directional Control Pendant (dual switch)</li> <li>All pendants include 20' cord.</li> </ul>							
■ PFM - Motor Control Foot Switch Includes 20' cord.							
Pendant & foot switch options include starter box.							
PUMP PROTECTION							
	■ PO4 - Heat Exchanger & Filter. Order (2) under Option in the Custom Build Chart. Replacement Filter order, number PO5E.						

ALL PUMP OPTIONS ARE FACTORY INSTALLED